# LAVADORA ASPIRADORA EMX 50 B/BT

REFa: 111042-111044

A essência da limpeza sustentável com todas as soluções e tecnologias Fimap que poupam recursos e reduzem o impacto no ambiente.

## Características Técnicas:


		EMX 50B	EMX 50BT
PISTA DE TRABALHO	mm	510	510
LARGURA DO RODO	mm	705	705
CAPACIDADE TRABALHO	mt2/h	1785	2040
DEPÓSITO ÁGUA LIMPA	lt	40	40
DEPÓSITO ÁGUA SUJA	lt	40	40
TRACÇÃO	-	SEMI-AUTOMÁTICA	AUTOMÁTICA
AUTONOMIA BATERIAS	h	4	4
RUIDO	dB	66,2	66,2
PESO BRUTO	Kg	184	184
DIMENSÕES	mm	1225x1030x597	1225x1030x597











## **Acessórios Opcionais:**

562NBA3AX12N Bateria de tração tubular/ácd 12V 85Ah/5h	x2
562CBMS24V20A Carregador 24V 20Ah	x1
404654 Escova PPL 0,3 azul	x1
405631 Escova PPL 0,6 branca	x1
404653 Escova PPL 0,9 preta	x1
405632 Escova Abrasiva	x1
405527 Porta discos	x1

## Aplicações:

Máquina adequada para diversas indústrias, tornando-a ideal para empresas de limpeza, para o setor retalhista, em supermercados e centros comerciais, em cozinhas comerciais, no setor hoteleiro, em centros desportivos e em ambientes de saúde.

ORIGEM: ITALIA

GARANTIA: 1 ANO CONTRA DEFEITOS DE FABRICO E MAU FUNCIONAMENTO

GARANTIMOS ASSISTÊNCIA TÉCNICA



# THE ESSENCE OF SUSTAINABLE CLEANING







# CHEMICAL-FREE CLEANING SOLUTION

# **AQUÆ® TECHNOLOGY**

It is the Fimap technology that enables cleaning without the use of chemical detergents.

The exclusive AQUÆ® technology activates the chlorine molecules naturally present in normal softened tap water, to produce an effective cleaning and sanitizing solution.

## The HYPOCHLORUS ACID SOLUTION

obtained is suitable for daily and maintenance floor cleaning, which accounts for around 90% of applications in the industrial, logistics, trade and civil sectors.

It can even be used instead of detergents when cleaning other surfaces.

It can be taken up through the spray gun of the scrubber-dryer and can therefore be used to obtain a bottle of sanitizer.

SYSTEMATIC APPROACH 30% carbon footprint reduction over the entire life cycle **COST OF DETERGENT** 



In 5 years, the investment in the purchase of the machine can be recovered

# The exclusive technology to clean without detergents



Watch the video





# PLUS



# -100% ENVIRONMENTAL IMPACT

Prevents emissions caused by the production, transportation and disposal of detergent.

Avoids plastic detergent bottles



# -100% RISKS FOR THE OPERATOR

No contact with chemical substances



# -100% OPERATOR TRAINING

Training on detergent use and dosage



# -97% MICROBIAL LOAD

Reduction of bacterial load on surfaces to which the solution is applied



Before being returned to the environment, the suctioned air is filtered through a HEPA filter, capable of retaining dust particles down to 0.3  $\mu m$ .

EMx therefore guarantees the return of clean air even from fine dust, making the environment that is being cleaned healthier.





To make your EMx more sustainable, you can choose to equip it with tanks made from recycled plastic, which are ReMade in Italy certified.

This enables you to reduce the impact of your scrubber-dryer on the environment,

by choosing a product manufactured with lower CO<sub>2</sub> emissions.

The distinctive black colour proves their authenticity, as this is the only shade that can provide uniformity regardless of the variety of the polymers involved. The recycled material used is exclusive to Fimap and guarantees the same durability and reliability as new plastics.





# Control and reduction of emissions







# Technologies for the reduction of water consumption...





reduces the consumption of water and detergent

by up to 50%

## FSS - FIMAP SOLUTION SAVER

Used to separately adjust water and detergent flow. In this way, only the necessary quantity of water and the right percentage of detergent are used, according to the type of dirt, avoiding waste or excessive quantities of product that are then difficult to remove.



# ...and resource wastage







up to 35%

Industrialization, new technologies, the use of the latest materials and the solutions developed thanks to advanced design methods, have enabled the number of components to be rationalised in number and the machine weight to be reduced, with improved performance and autonomy as a result, as well as a reduction in consumption of up to 35%.

## **START&STOP**

When the machine stops temporarily, the brush motors, vacuum\*, traction and water flow turn off automatically, reducing consumption, costs and emissions. All the functions are reactivated automatically by pressing the dead man's lever.

frequent or maintenance cleaning, i.e. when enhanced scrubbing

power isn't required, it guarantees sustainable operations by reducing

the use of water, detergent and energy, to ensure good cleaning results

with a limited quantity of resources, respecting the environment.

\*The vacuum does not stop automatically in the E versions. In the basic and Pro versions, it stops with the manual lifting of the squeegee.

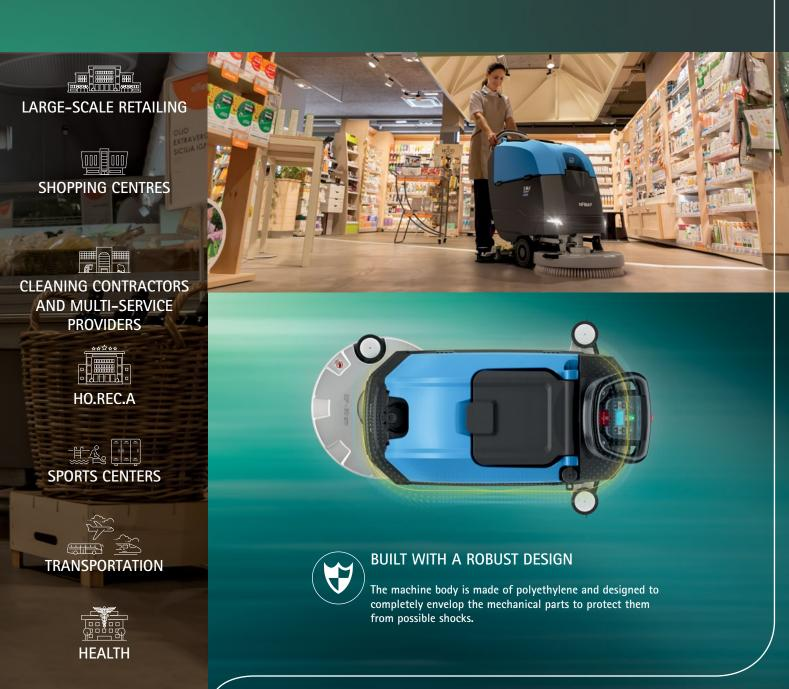




# Reference sectors



# Quality that enhances reliability





# It's simple, to help you gain time and reduce the costs of cleaning



### YELLOW COLOUR CODE

Parts which must be cleaned regularly at the end of every shift are color coded in yellow for easy identification, saving time and making sure that your scrubbing machine remains efficient at all times.

Maintenance operations and battery inspections are just as easy, thanks to complete accessibility of the compartment in which they are housed.



Regular maintenance checks provide peace of mind, as you can be sure that your scrubbing machine is always working in the very best conditions.

EMx alerts you that it is time to perform maintenance, showing a warning on the display.



**SPRAY GUN** 

Facilitates maintenance at the end of the shift by providing clean water to rinse the tanks with.

Versions equipped with AQUÆ® technology enable the sanitizing solution to be taken up for use when cleaning other surfaces.

# Always get the clean you want!



# ZONE PROGRAMS

They help the operator to choose the correct cleaning settings. Depending on the characteristics of the rooms to be cleaned, up to 3 different configurations can be stored. In this way, when cleaning begins, the operator only needs to select the corresponding zone for the appropriate adjustments to be activated instantly.





## **POWER MODE**

At the touch of a button, all scrubbing functions are temporarily switched to maximum, to quickly remove localized dirt. When the time is up, the machine resumes working with the previous configuration. Thus, unexpected dirt situations can be solved without the risk of wasting unnecessary resources.





# Devices to ensure safe operations for the operator, the working environment and the people present





Setting the speed for work or movements ensures correct machine operation, avoiding improper or dangerous use.



### **LED HEADLIGHTS**

These make the machine more visible when moving, for greater safety in high-traffic environments such as hotels, gyms and supermarkets. They increase visibility when passing through rooms and corridors that may be poorly lit.





PASSIVE SYSTEMS help the operator in the event of an emergency



**SOS DEVICE** 

Located above the display, where it's clearly visible, the SOS button can be used to call for immediate assistance. If the machine isn't working properly, just press this button to send a request SMS. This reduces waiting times and machine downtime, because the message goes directly to the person responsible for taking prompt action.



If something unexpected occurs, it may be necessary to immediate stop the cleaning activity. On pressing the emergency button, all machine functions and movement are stopped immediately, allowing any unforeseen issues to be resolved safely.



# Connect to EMx, stay in control of cleaning operations

Track the performance of your fleet easily from your smartphone, with the My.Machine app. Enter the profile of each machine to see where it is, whether the planned cleaning schedule is being followed, and whether anything unexpected has occurred.

You can check the list of maintenance tasks carried out, the recharges made and any issues that have arisen, to always be in full control of the situation and keep productivity high.



## Choose your connection!

You can choose from 3 types of FFM, depending on the type of network you intend to use for data transmission:



### FFM WI-FI

This is the easiest and most cost-effective version, that uses the Wi-Fi network already available in the building that is being cleaned.



## FFM GSM

This is useful when there is no Wi-Fi network available in the facility to be cleaned.

Data transfer is ensured by the SIM network installed on the machine.





### FFM WI-FI & GSM

This is the solution that offers the most continuity as it uses both types of network.

Data transmission is more stable because it constantly uses both the Wi-Fi network and the GSM network of the SIM installed on the machine, ensuring reliable communication at all times.

With this solution, data gathering is more detailed: Being able to associate the activity of individual machines

in the fleet with the key in use means specific data can be obtained on each model.

In addition, it provides access to the INDOOR TRACKING function, for tracking cleaning inside buildings.

Manage your fleet remotely with the FFM – Fimap Fleet Management system, using the My.Machine app to access the data at any time and don't miss out on a single detail on the status of your machines



Watch the video



## INDOOR TRACKING

Tracking of the cleaning activity inside buildings, to detect which areas have already been cleaned and which are still to be done.



# MISSION CONTROL PART PROGRAM

The supervisor can set a weekly cleaning schedule and send it remotely to the machine.

This enables the operator to follow the set schedule, ensuring the desired cleaning standards are maintained, and keeping costs low.



### **USE INFORMATION**

It's possible to know in what working mode the machine is operating and for how long. Moreover, it provides information about the duration of each intervention and the sq.m cleaned.



### **HEALTH STATUS**

It is possible to monitor the condition of both machines and batteries at any time, to have a clear view of the fleet availability and optimize its coordination.



### **ALARMS**

The anomalies occurred are summarised in a list which includes a description of the type of issue, and the date and time of the event. It helps you to have an overview of the improper uses that need to be corrected.



### **MAINTENANCE**

An overview of the list of the maintenance services performed allows to identify discrepancies with the condition of the machine in case an anomaly is detected, and to monitor the inspections of the whole fleet.





Choose the scrubbing technology best suited to your cleaning goals





Disc brushes are the most versatile type of brush head, that can adapt to any type of environment and surface. The scrubbing machine with disc brushes can be used on any hard floor, easily removing even stubborn dirt.

In models with one disc brush, the detergent solution emerges from the center of the brush, ensuring even cleaning with reduced water consumption.





SINGLE DISC with 1 disc brush of 430 mm or 500 mm



The cylindrical brush head consists of two counter-rotating cylindrical brushes that not only scrub but also make a light sweeping action.

The sweeping action removes small, solid, non-adherent residue and collects it in a drawer installed at the rear of the brush head, which is removable for emptying. This type of brush head is recommended for hard floors (even structured, uneven or non-slip). The bristles clean deep down, guaranteeing optimum results even where there are wide gaps.



The brush head consists of a rectangular pad that oscillates crosswise in relation to the direction of machine movement.

The orbital movement ensures excellent, uniform results across the entire surface as every point of the pad is in constant contact with the floor. This type of brush head is ideal when working on structured floors or those with wide gaps. The efficacy of the mechanical action, combined with the use of abrasive pads, minimizes the use of detergents, in particular the most aggressive ones rich in VOC (volatile components).



CYLINDRICAL
with 2 cylindrical brushes and a debris hopper
for small sized solid debris



ORBITAL with pad



# Build your own machine: find the perfect combination of accessories to meet your needs

# Choose the instrument panel

## Basic





Membrane control panel









UISE SUSTAINAE



**OPTIONALS** 



CHEMICAL-FREE CLEANING SOLUTION





AQUÆ\* + DS (Detergent dosing system)

AQUÆ\* + DS + Spray gun

AQUÆ® + Spray gun

## **OPTIONALS AND ACCESSORIES**

## **OPTIONALS**



**HEPA** filter



Recycled plastic tanks



**FSS-FIMAP SOLUTION SAVER** 



FFM-FIMAP FLEET MANAGEMENT



Spray qui




On-board battery charger



Front driving LED headlights

## **ACCESSORIES**






A wide choice of disc or cylindrical brushes in PPL is offered, available in thicknesses from 0.3 to 0.9 cm. These offer the perfect solution for dealing with any type of dirt on any floor.

#### Abrasive brushes:

Ideal for heavy duty cleaning on industrial surfaces.



Pads
BLACK COLOUR – Superior abrasiveness for rapid and thorough heavy duty cleaning.
GREEN COLOUR – Ideal for removing dirt from more delicate floors (rubber or linoleum).
RED COLOUR – Ideal for scrubbing delicate or treated floors. For instant shine.



Rear squeegee rubber blades
33 SHORE (PARA)
For maintenance cleaning of smooth floors.
40 SHORE (PARA)
For stubborn dirt on floors with joints.
POLYURETHANE
For heavy duty cleaning on industrial
floors, even with wide gaps.



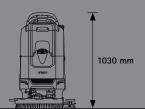
Splash guards

# OPTIONAL AND STANDARD EQUIPMENT

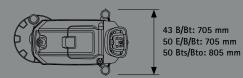
USER EXPERIENCE	SINGLE DISC					CYLINDRICAL	ORBITAL
USEN EAFENIENCE	43 B/Bt	43 Bt Pro	50 E	50 B/Bt	50 Bt Pro	50 Bts Pro	50 Bto Pro
- Membrane control panel	-	•	-	-	•	•	•
- Zone programs	-	•	-	-	•	•	•
- Cruise control	-	•	-	-	•	•	•
- Eco Mode	-	•	-	-	•	•	•
- Power Mode	-	•	-	-	•	•	•
- Maintenance warning	-	•	-	-	•	•	•
COMFORT						1	
Hour meter	•	•	•	•	•	•	
Cleaning solution level indicator	•	•	•	•	•	•	•
On-board battery charger	0	0	_	0	0	0	0
Automatic brush coupling/uncoupling	•	•	_	•	•		
Spray qun*		0	_		0	_	_
Noiseless suction		•	_	_	•	•	•
Noiscless suction							
PRODUCTIVITY							
Water flow selector	-	•	-	-	•	•	•
FFM (Fimap Fleet Management)	0	0	-	0	0	0	0
Squeegee support in aluminum	•	•	•	•	•	•	•
Splash guard rubber blade	0	0	0	0	0	-	-
SAFETY						l	
Driving LED headlights (front)	0	•		0	•		
Emergency Stop	•	•	•	•	•	•	•
Emergency Stop	<u> </u>						
ENVIRONMENT							
AQUÆ**	-	0	-	-	0	-	-
AQUÆ® + DS (DETERGENT DOSING SYSTEM)*	-	0	-	1	0	-	-
AQUÆ® + SPRAY GUN*	-	0	-	-	0	-	-
AQUÆ® + DS + SPRAY GUN*	-	0	-	-	0	-	-
FSS (Fimap Solution Saver)*	-	0	-	-	0	0	0
Recycled plastic tanks	0	0	0	0	0	0	0
HEPA filter	0	0	0	0	0	0	0
FNC (Fimap Noise Canceling)	•	•	•	•	•	•	•
FES (Fimap Energy Saver)	•	•	•	•	•	•	•
Start&Stop	•	•	•	•	•	•	•

• STANDARD	o UPON REQUEST	- NOT AVAILABLE
------------	----------------	-----------------

# **DIMENSIONS AND TECHNICAL DATA**







43 B/Bt: 1155 mm 50 E/B/Bt: 1225 mm 50 Bts: 1163 mm 50 Bto: 1107 mm

	SINGLE DISC					CYLINDRICAL ORBITAL			
TECHNICAL DATA – EMx		43 B/Bt	43 Bt Pro	50 E	50 B/Bt	50 Bt Pro	50 Bts Pro	50 Bto Pro	
Productivity theoretical	up to sqm/h	1505/1720	1720	-	1785/2040	2040	1920	2040	
Estimated coverage	up to sqm/h	15	05	-	17	785	1680	1785	
SCRUBBING SYSTEM									
Working width	mm	43		510			480	510	
Brush motors	(no.) V/W	(1) 24	4/500	(1) 230 / 375	(1) 2	4/500	(2) 24/350	(1) 24/680	
Brush rpm	rpm			140			600	-	
Pressure on the brushes	kg			23			17,5	45	
Oscillations	n/min						-	2000	
TANK AND RECOVERY SYSTEM									
Solution tank	_				40				
Recovery tank	_				40				
Suction motor	V/W	24/	422	230/450		24,	422		
Vacuum water lift	mbar	18	80	140	180				
Solution tank capacity (FSS)	1	-	3		-		3		
Solution tank capacity (DS)	1	-	1		-		1	1	
Maximum debris hopper volume	I	-			3,6	-			
					ı				
BATTERIES	6.44.2								
Supply/traction	(V/Hz)	24/semi/aut.	24/aut.	230/50	24/semi/aut.		24/aut.		
Batteries	(no.) V/Ah C20								
Battery run time*	up to h	2.30 - 4 (Li-ion) * - 2.30 - 4 (Li-ion) *			(Li-ion) *				
PROPELLING SYSTEM									
Forward working speed	km/h	3,5 / 4	4	3.5		3.5	5 / 4		
Traction motor	V/W	- / 24/150	24/150	-	- / 24/150 24/150				
	-	, ,							
SPECIFICATIONS									
Machine dimensions (L x h x a)	mm	1155 1030 591		1225 1030 597		1163 1030 565	1107 1030 509		
Squeegee width	mm			705			80	)5	
Machine weight empty without batteries	kg	88		80	92		90	118	
Machine weight empty with batteries	kg	140		-	144		150	178	
GVW (Gross Vehicle Weight)	kg	18	80	114,5	184		185	213	
Sound level (ISO 11201)	dB (A)	66,2 < 70		< 70	66		6,2		
Sound level (ISO 11201) - Eco Mode	dB (A)	-	64,2		-		64,2		

<sup>\*</sup> Run times are based on continuous scrubbing run times

#### CONSULTING AND PLANNING



We put our experience at your service, to help you realize the cleaning project perfect you. We suggest you the best solutions to make costs decrease and service quality

#### SET-UP



We can help you set up your machines in order to make them meet specifically the requirements of the sites of your project, allowing you to always have control over costs and results.

#### AUTHORIZED WORKSHOP NETWORK



The Fimap Authorised Workshop network spans the globe, so you can enjoy the peace of mind of finding a professional support wherever your business is.

#### CONFIGURATION



Your business is unique, only a customized fleet can lead you to better results. We will help you find the configurations that best fit the specific requirements of your cleaning sites, in order to optimize processes and lower costs.

#### TRAINING COURSES



Fimap Academy offers courses for all levels, from the correct use of machines and technologies, up to the management of sites and tenders, helping you to make your service really competitive.

#### MAINTENANCE AND REPAIR



With our service packs, we help you to ensure your business is always operational. Our technicians take care of monitoring the machines health status and know how to intervene quickly and effectively when needed.

#### FINANCIAL SOLUTIONS



You can choose to use the fleet in different ways. We can advise you on the best financial solution for your business, so that you can get the quality of the Fimap world at the most convenient conditions for you.

#### DIGITAL FLEET MANAGEMENT SYSTEM



With Fimap Fleet Management everything is under your control. You can have a complete overview of the service provided and find out the improvements that can be made, basing your considerations on real data, always available via the My.Machine app or FFM website.

#### **GENUINE SPARE PARTS**



Get the most out of your machines, choose the reliability of Fimap original spare parts. They are designed together with the machines, so they perfectly fit them thus guaranteeing the highest quality of performance.

#### CERTIFICATIONS









ISO 14064-1:2018









**AWARDS** 

For any additional information or for a demo please contact your usual Fimap dealer







